CONTRACT AUDIT

OKLAHOMA HORSE RACING COMMISSION AUDIT REPORT OF RACING OPERATIONS WILL ROGERS DOWNS — THOROUGHBRED RACE DAYS

March 4, 2013 through May 18, 2013





Oklahoma State Auditor & Inspector Gary A. Jones, CPA, CFE OKLAHOMA HORSE RACING COMMISSION AUDIT REPORT OF RACING OPERATIONS WILL ROGERS DOWNS – THOROUGHBRED RACE MEETING MARCH 4, 2013 THROUGH MAY 18, 2013

This publication, issued by the Oklahoma State Auditor and Inspector's Office as authorized by 74 O.S. § 212, has not been printed, but is available on the agency's website (www.sai.ok.gov) and in the Oklahoma Department of Libraries Publications Clearinghouse Digital Collection, pursuant to 74 O.S. § 3105.B.

.

2300 N. Lincoln Blvd. • State Capitol, Room 100 • Oklahoma City, OK 73105 • Phone: 405.521.3495 • Fax: 405.521.3426

June 25, 2013

TO THE MEMBERS OF THE OKLAHOMA HORSE RACING COMMISSION

Transmitted herewith is the Audit Report of Horse Racing Operations for Will Rogers Downs Thoroughbred Meet of March 4, 2013 through May 18, 2013. The report is the result of our monitoring and data accumulation in accordance with the State Auditor and Inspector's contract with the Oklahoma Horse Racing Commission (OHRC) and Title 3A of the Oklahoma Statutes for pari-mutuel racing.

The goal of the State Auditor and Inspector is to promote accountability and fiscal integrity in state and local government. Maintaining our independence as we provide this service to the taxpayers of Oklahoma is of utmost importance.

We wish to take this opportunity to express our appreciation for the assistance and cooperation extended to our Office during our engagement.

Sincerely,

GARY A. JONES, CPA, CFE

Say alo

OKLAHOMA STATE AUDITOR & INSPECTOR

OKLAHOMA HORSE RACING COMMISSION AUDIT REPORT OF OPERATIONS WILL ROGERS DOWNS – THOROUGHBRED RACE MEETING MARCH 4, 2012 THROUGH MAY 18, 2012

TABLE OF CONTENTS

	PAGE
STATE AUDITOR AND INSPECTOR LETTER	ii
INTRODUCTORY COMMENTS	iii
DISTRIBUTION SUMMARY OF NET WAGERED	2
DISTRIBUTION SUMMARY OF NET WAGERED - LIVE DAYS	3
DISTRIBUTION SUMMARY OF NET WAGERED - SIMULCAST DAYS	4
DISTRIBUTION SUMMARY OF NET WAGERED - GUEST FACILITIES	5
NET WAGERED BY POOL	6
NET WAGERED BY BREED	7
NUMBER OF RACES BY BREED	8
OTHER INFORMATION	9
PRIOR YEAR COMPARISON OF DISTRIBUTION SUMMARY OF NET WAGERED	10
PRIOR YEAR COMPARISON OF NET WAGERED BY POOL	11
PRIOR YEAR COMPARISON OF NET WAGERED BY BREED	12
PRIOR YEAR COMPARISON OF NUMBER OF RACES BY BREED	13
PRIOR YEAR COMPARISON OF OTHER INFORMATION	14
ENDNOTES	15
Appendix	16

Oklahoma State Auditor & Inspector

2300 N. Lincoln Blvd. • State Capitol, Room 100 • Oklahoma City, OK 73105 • Phone: 405.521.3495 • Fax: 405.521.3426

TO THE MEMBERS OF THE OKLAHOMA HORSE RACING COMMISSION

We performed an audit in accordance with the OHRC Horse Racing Contract and Title 3A of the Oklahoma Statutes. The information presented in this report is derived from the horse racing data obtained from the American Tote Company located at Will Rogers Downs for the Thoroughbred Race Meeting for March 4, 2013 through May 18, 2013.

Because our procedures do not constitute an audit conducted in accordance with generally accepted auditing standards, we do not express such an opinion on the information. This report relates only to this information and does not extend to any financial statements of the racetrack or racino.

In planning and performing these procedures, we considered the internal control structure of the pari-mutuel departments; however, our procedures were substantially less in scope than the procedures we would have applied if we had been engaged to express an opinion on the internal controls. Accordingly, we do not express an opinion on their internal control structure.

Sincerely,

GARY A. JONES, CPA, CFE

OKLAHOMA STATE AUDITOR & INSPECTOR

June 25, 2013

Sony afto

INTRODUCTORY COMMENTS

Data and information contained herein are for presentation purposes only. Summations may differ due to rounding.

Data is presented in this report as a summary of wagers (handle), distribution of fees, commissions, and purses for each race meeting by association or fair. This audit of horse racing data does not purport to replace any association or independent auditor's end-of-meet conclusions.

Data contained in this report is derived from the American Tote Company located at Will Rogers Downs.

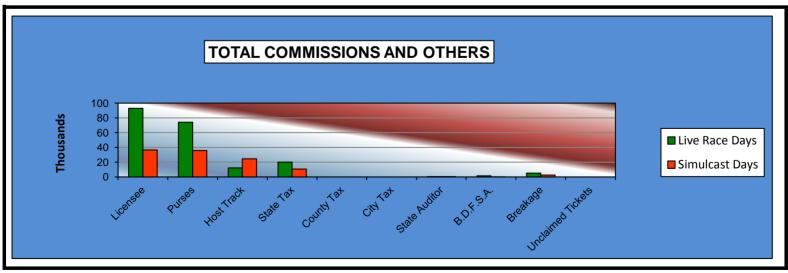
Reference notes behind titles (See Note) indicate clarifying data in the Endnotes of this report.

A glossary of report terms, titles, and headings can be found in the Appendix.

OKLAHOMA HORSE RACING COMMISSION AUDIT REPORT OF OPERATIONS WILL ROGERS DOWNS-THOROUGHBRED RACE MEETING DISTRIBUTION SUMMARY OF NET WAGERED MARCH 4, 2013 THROUGH MAY 18, 2013

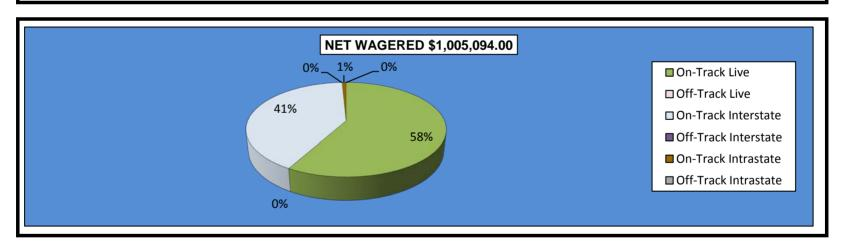
	Live Days	Simulcast Days	Total	Guest Facilities (see Note 1)	Grand Total
NET WAGERED	\$1,005,094.00	\$532,000.80	\$1,537,094.80	\$20,992,586.17	\$1,537,094.80
COMMISSIONS:					
Licensee	\$92,850.46	\$36,599.69	\$129,450.15	\$334,602.95	\$464,053.10
Purses	74,088.23	35,804.53	109,892.76	242,183.64	352,076.40
Host Track	12,242.32	24,484.79	36,727.11	0.00	36,727.11
State Tax	20,065.97	10,640.04	30,706.01	59,951.18	90,657.19
County Tax (See Note 4)	0.00	0.00	0.00	0.00	0.00
City Tax (See Note 4)	0.00	0.00	0.00	0.00	0.00
State Auditor	413.32	476.66	889.98	0.00	889.98
Breeding Development Fund					
Special Account (B.D.F.S.A.)	1,477.33	160.57	1,637.90	10,155.88	11,793.78
OTHERS:					
Breakage	5,094.07	2,581.71	7,675.78	0.00	7,675.78
Unclaimed Tickets (See Note 3)	0.00	0.00	0.00	0.00	0.00
TOTAL COMMISSIONS AND OTHERS:	\$206,231.70	\$110,747.99	\$316,979.69	\$646,893.65	\$963,873.34
NET PAID TO THE PUBLIC	\$798,862.30	\$421,252.81	\$1,220,115.11		

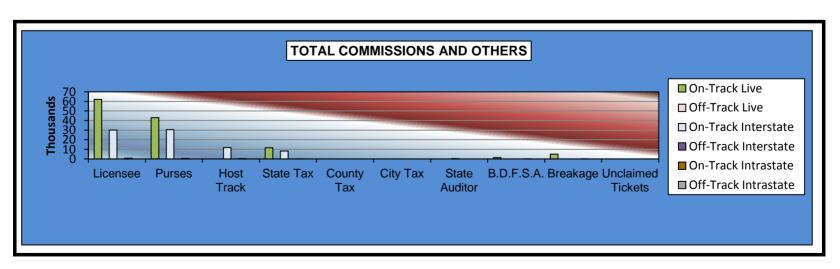




OKLAHOMA HORSE RACING COMMISSION AUDIT REPORT OF OPERATIONS WILL ROGERS DOWNS-THOROUGHBRED RACE MEETING DISTRIBUTION SUMMARY OF NET WAGERED-LIVE DAYS MARCH 4, 2013 THROUGH MAY 18, 2013

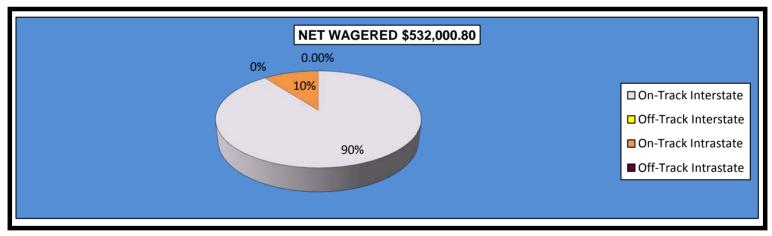
				ive Days			
	Live		Simulo		Intrastate		Grand
	On-Track	OTW	On-Track	OTW	On-Track	OTW	Total
NET WAGERED	\$583,914.80	\$0.00	\$413,317.70	\$0.00	\$7,861.50	\$0.00	\$1,005,094.00
COMMISSIONS:							
Licensee	\$62,045.81	\$0.00	\$30,109.38	\$0.00	\$695.27	\$0.00	\$92,850.46
Purses	43,052.92	0.00	30,521.01	0.00	514.30	0.00	74,088.23
Host Track	0.00	0.00	11,927.87	0.00	314.45	0.00	12,242.32
State Tax	11,678.29	0.00	8,230.45	0.00	157.23	0.00	20,065.97
County Tax (See Note 4)	0.00	0.00	0.00	0.00	0.00	0.00	0.00
City Tax (See Note 4)	0.00	0.00	0.00	0.00	0.00	0.00	0.00
State Auditor	0.00	0.00	413.32	0.00	0.00	0.00	413.32
Breeding Development Fund							
Special Account (B.D.F.S.A.)	1,454.57	0.00	0.00	0.00	22.76	0.00	1,477.33
OTHERS:							
Breakage	5,054.46	0.00	0.00	0.00	39.61	0.00	5,094.07
Unclaimed Tickets	0.00	0.00	0.00	0.00	0.00	0.00	0.00
TOTAL COMMISSIONS							
AND OTHERS:	\$123,286.05	\$0.00	\$81,202.03	\$0.00	\$1,743.62	\$0.00	\$206,231.70
NET PAID TO THE PUBLIC	\$460,628.75	\$0.00	\$332,115.67	\$0.00	\$6,117.88	\$0.00	\$798,862.30

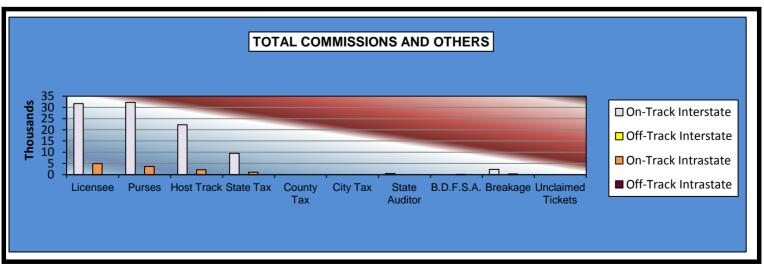




OKLAHOMA HORSE RACING COMMISSION AUDIT REPORT OF OPERATIONS WILL ROGERS DOWNS-THOROUGHBRED RACE MEETING DISTRIBUTION SUMMARY OF NET WAGERED-SIMULCAST DAYS MARCH 4, 2013 THROUGH MAY 18, 2013

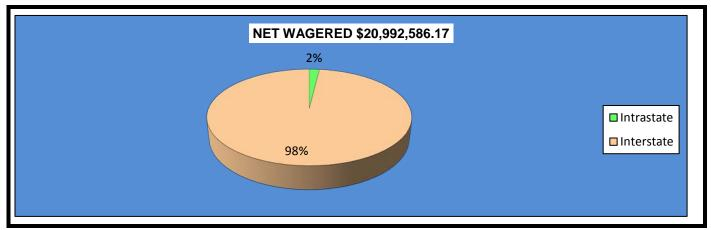
		Simulcast	: Days		
	Simulcas	st	Intrastat	е	Grand
	On-Track	OTW	On-Track	OTW	Total
NET WAGERED	\$476,657.70	\$0.00	\$55,343.10	\$0.00	\$532,000.80
COMMISSIONS:					
Licensee	31,722.53	0.00	4,877.16	0.00	36,599.69
Purses	32,199.24	0.00	3,605.29	0.00	35,804.53
Host Track	22,271.09	0.00	2,213.70	0.00	24,484.79
State Tax	9,533.18	0.00	1,106.86	0.00	10,640.04
County Tax (See Note 4)	0.00	0.00	0.00	0.00	0.00
City Tax (See Note 4)	0.00	0.00	0.00	0.00	0.00
State Auditor	476.66	0.00	0.00	0.00	476.66
Breeding Development Fund					
Special Account (B.D.F.S.A.)	0.00	0.00	160.57	0.00	160.57
OTHERS:					
Breakage	2,310.90	0.00	270.81	0.00	2,581.71
Unclaimed Tickets	0.00	0.00	0.00	0.00	0.00
TOTAL COMMISSIONS					
AND OTHERS:	\$98,513.60	\$0.00	\$12,234.39	\$0.00	\$110,747.99
NET PAID TO THE PUBLIC	\$378,144.10	\$0.00	\$43,108.71	\$0.00	\$421,252.81

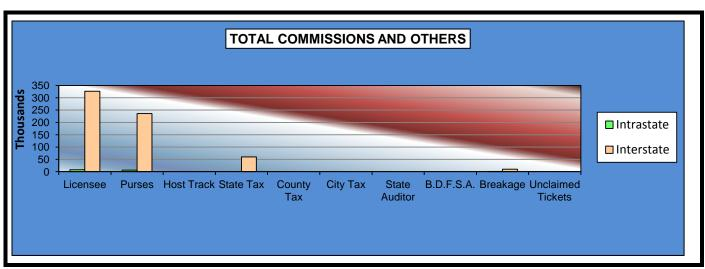




OKLAHOMA HORSE RACING COMMISSION AUDIT REPORT OF OPERATIONS WILL ROGERS DOWNS-THOROUGHBRED RACE MEETING DISTRIBUTION SUMMARY OF NET WAGERED-GUEST TRACKS MARCH 4, 2013 THROUGH MAY 18, 2013

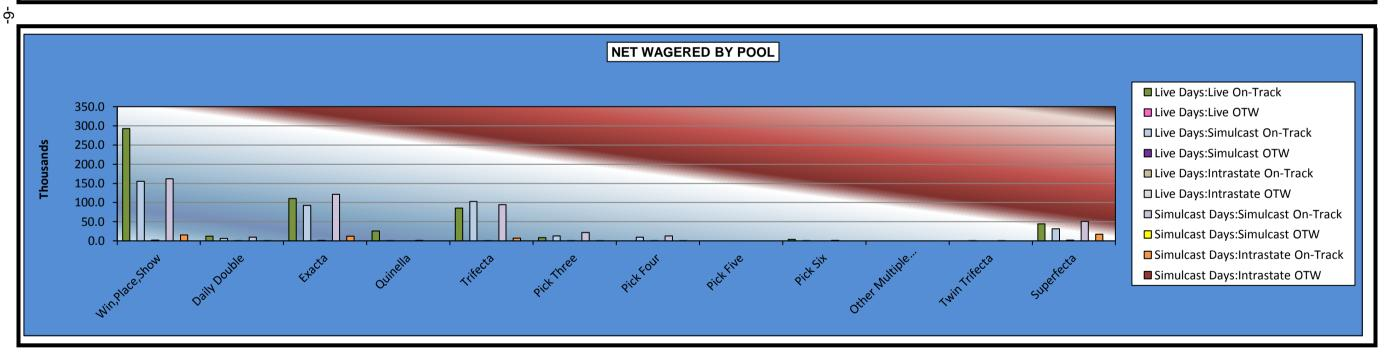
	Guest Fa (See N		Grand		
	Intrastate	Interstate	Total		
NET WAGERED	\$404,519.90	\$20,588,066.27	\$20,992,586.17		
COMMISSIONS:					
Licensee	8,147.58	326,455.37	334,602.95		
Purses	6,001.03	236,182.61	242,183.64		
Host Track	0.00	0.00	0.00		
State Tax	0.00	59,951.18	59,951.18		
County Tax	0.00	0.00	0.00		
City Tax	0.00	0.00	0.00		
State Auditor	0.00	0.00	0.00		
Breeding Development Fund					
Special Account (B.D.F.S.A.)	273.16	9,882.72	10,155.88		
OTHERS:					
Breakage	0.00	0.00	0.00		
Unclaimed Tickets	0.00	0.00	0.00		
TOTAL COMMISSIONS					
AND OTHERS:	\$14,421.77	\$632,471.88	\$646,893.65		





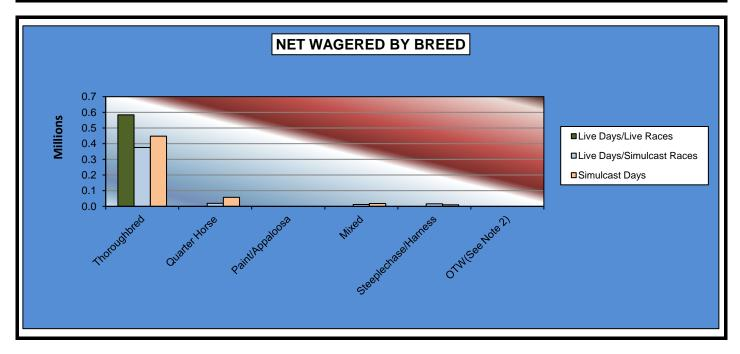
OKLAHOMA HORSE RACING COMMISSION AUDIT REPORT OF OPERATIONS WILL ROGERS DOWNS-THOROUGHBRED RACE MEETING NET WAGERED BY POOL MARCH 4, 2013 THROUGH MAY 18, 2013

			Live Da	ys				Simulcas	st Days				
	Live Rad	es	Simulcast	Races	Intrasta	ate	Simulcast	Races	Intrasta	ite	Total		Grand
	On-Track	OTW	On-Track	OTW	On-Track	OTW	On-Track	OTW	On-Track	OTW	On-Track	OTW	Total
Win,Place,Show	\$293,001.00	\$0.00	\$155,533.00	\$0.00	\$2,235.00	\$0.00	\$161,684.00	\$0.00	\$15,601.00	\$0.00	\$628,054.00	\$0.00	\$628,054.00
Daily Double	12,188.00	0.00	6,788.00	0.00	61.00	0.00	9,890.00	0.00	781.00	0.00	29,708.00	0.00	29,708.00
Exacta	110,329.00	0.00	92,440.00	0.00	1,694.00	0.00	121,672.00	0.00	12,399.00	0.00	338,534.00	0.00	338,534.00
Quinella	25,926.00	0.00	724.00	0.00	0.00	0.00	1,188.00	0.00	0.00	0.00	27,838.00	0.00	27,838.00
Trifecta	85,334.00	0.00	102,820.70	0.00	1,107.00	0.00	94,778.00	0.00	7,526.00	0.00	291,565.70	0.00	291,565.70
Pick Three	8,295.00	0.00	12,725.00	0.00	321.00	0.00	21,807.80	0.00	699.00	0.00	43,847.80	0.00	43,847.80
Pick Four	0.00	0.00	9,847.20	0.00	80.00	0.00	13,196.70	0.00	576.00	0.00	23,699.90	0.00	23,699.90
Pick Five	0.00	0.00	0.00	0.00	0.00	0.00	0.00	0.00	0.00	0.00	0.00	0.00	0.00
Pick Six	4,241.00	0.00	747.00	0.00	0.00	0.00	1,450.00	0.00	0.00	0.00	6,438.00	0.00	6,438.00
Other Multiple Pick	0.00	0.00	0.00	0.00	0.00	0.00	0.00	0.00	0.00	0.00	0.00	0.00	0.00
Twin Trifecta	0.00	0.00	144.90	0.00	0.00	0.00	24.00	0.00	0.00	0.00	168.90	0.00	168.90
Superfecta	44,600.80	0.00	31,547.90	0.00	2,363.50	0.00	50,967.20	0.00	17,761.10	0.00	147,240.50	0.00	147,240.50
NET WAGERED	\$583,914.80	\$0.00	\$413,317.70	\$0.00	\$7,861.50	\$0.00	\$476,657.70	\$0.00	\$55,343.10	\$0.00	\$1,537,094.80	\$0.00	\$1,537,094.80



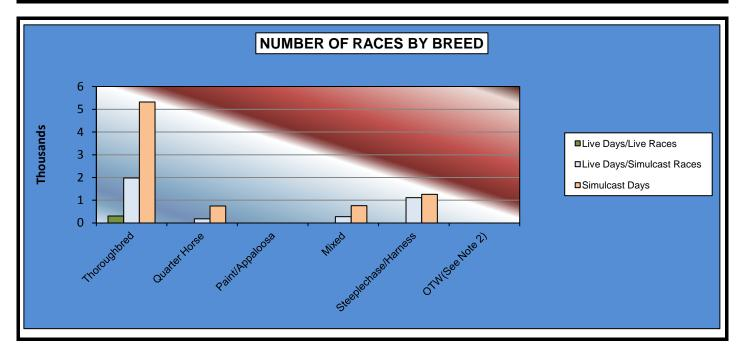
OKLAHOMA HORSE RACING COMMISSION AUDIT REPORT OF OPERATIONS WILL ROGERS DOWNS-THOROUGHBRED RACE MEETING NET WAGERED BY BREED MARCH 4, 2013 THROUGH MAY 18, 2013

	Live D Live Days Races	ays Simulcast Races	Simulcast Days	Total Live Races	Total Simulcast Races	Grand Total
Thoroughbred	\$583,914.80	\$375,194.90	\$447,531.00	\$583,914.80	\$822,725.90	\$1,406,640.70
Quarter Horse	0.00	18,608.30	57,609.60	0.00	76,217.90	76,217.90
Paint/Appaloosa	0.00	0.00	0.00	0.00	0.00	0.00
Mixed	0.00	11,497.90	17,650.20	0.00	29,148.10	29,148.10
Steeplechase/Harness	0.00	15,878.10	9,210.00	0.00	25,088.10	25,088.10
OTW(See Note 2)	0.00	0.00	0.00	0.00	0.00	0.00
Net Wagered	\$583,914.80	\$421,179.20	\$532,000.80	\$583,914.80	\$953,180.00	\$1,537,094.80



OKLAHOMA HORSE RACING COMMISSION AUDIT REPORT OF OPERATIONS WILL ROGERS DOWNS-THOROUGHBRED RACE MEETING NUMBER OF RACES BY BREED MARCH 4, 2013 THROUGH MAY 18, 2013

	Live D	ays		Total	Total	
	Live Days Races	Simulcast Races	Simulcast Days	Live Races	Simulcast Races	Grand Total
Thoroughbred	306	1,978	5,319	306	7,297	7,603
Quarter Horse	0	180	747	0	927	927
Paint/Appaloosa	0	0	0	0	0	0
Mixed	0	279	760	0	1,039	1,039
Steeplechase/Harness	0	1,113	1,261	0	2,374	2,374
OTW(See Note 2)	0	0	0	0	0	0
Total Races	306	3,550	8,087	306	11,637	11,943

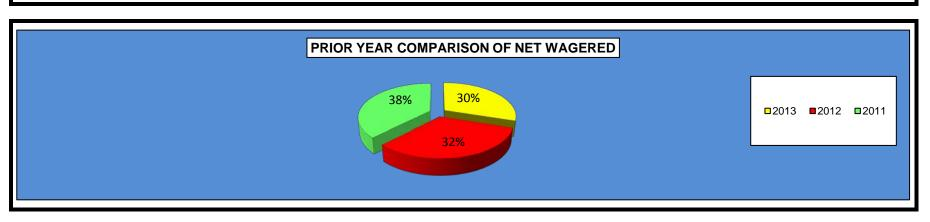


OKLAHOMA HORSE RACING COMMISSION AUDIT REPORT OF OPERATIONS WILL ROGERS DOWNS-THOROUGHBRED RACE MEETING OTHER INFORMATION MARCH 4, 2013 THROUGH MAY 18, 2013

	Live	Simulcast	
	Days (See Note 5)	Days (See Note 5)	Race Meeting Totals/Averages
Net Wagered	\$1,005,094.00	\$532,000.80	\$1,537,094.80
Number of Race Days	32	44	76
Average Daily Handle	\$31,409.19	\$12,090.93	\$20,224.93
Live Races			
Average Wagered Per Race:			
Thoroughbred	\$1,908.22	\$0.00	\$1,908.22
Quarter Horse	\$0.00	\$0.00	\$0.00
Paint/Appaloosa	\$0.00	\$0.00	\$0.00
Mixed	\$0.00	\$0.00	\$0.00
Steeplechase/Harness	\$0.00	\$0.00	\$0.00
OTW	\$0.00	\$0.00	\$0.00
Average Races Per Day			
Thoroughbred	9.56	0.00	9.56
Quarter Horse	0	0.00	0.00
Paint/Appaloosa	0	0.00	0.00
Mixed	0	0.00	0.00
Steeplechase/Harness	0	0.00	0.00
OTW	0	0.00	0.00
Simulcast Races			
Average Wagered Per Race:			
Thoroughbred	\$189.68	\$84.14	\$112.75
Quarter Horse	\$103.38	\$77.12	\$82.22
Paint/Appaloosa	\$0.00	\$0.00	\$0.00
Mixed	\$41.21	\$23.22	\$28.05
Steeplechase/Harness	\$14.27	\$7.30	\$10.57
OTW	\$0.00	\$0.00	\$0.00
Average Races Per Day			
Thoroughbred	61.81	120.89	96.01
Quarter Horse	5.63	16.98	12.20
Paint/Appaloosa	0	0	0.00
Mixed	8.72	17.27	13.67
Steeplechase/Harness	34.78	28.66	31.24
OTW	0	0	0.00
Federal Income Tax Withheld	\$0.00	\$0.00	\$0.00
State Income Tax Withheld	\$0.00	\$0.00	\$0.00

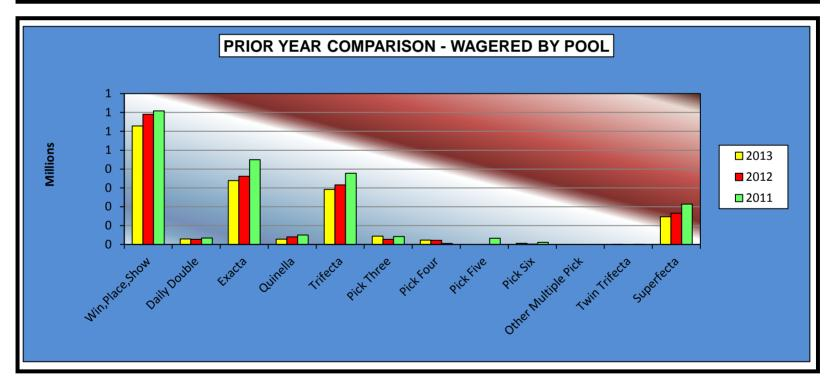
OKLAHOMA HORSE RACING COMMISSION AUDIT REPORT OF OPERATIONS WILL ROGERS DOWNS-THOROUGHBRED RACE MEETING PRIOR YEAR COMPARISON - DISTRIBUTION SUMMARY OF NET WAGERED MARCH 4, 2013 THROUGH MAY 18, 2013

	2013	2012	2011	2012 to 2013 Increase (Decrease)	% Increase	2011 to 2012 Increase (Decrease)	% Increase
NET WAGERED	\$1,537,094.80	\$1,653,303.70	\$1,928,671.50	(\$116,208.90)	-7.03%	(\$275,367.80)	-14.28%
COMMISSIONS:							
Licensee	464,053.10	430,925.00	372,249.65	33,128.10	7.69%	58,675.35	15.76%
Purses	352,076.40	323,469.88	286,955.67	28,606.52	8.84%	36,514.21	12.72%
Host Track	36,727.11	47,038.47	58,883.64	(10,311.36)	-21.92%	(11,845.17)	-20.12%
State Tax	90,657.19	85,330.81	75,761.45	5,326.38	6.24%	9,569.36	12.63%
County Tax (See Note 4)	0.00	0.00	0.00	0.00	0.00%	0.00	0.00%
City Tax (See Note 4)	0.00	0.00	0.00	0.00	0.00%	0.00	0.00%
State Auditor	889.98	806.85	1,028.50	83.13	10.30%	(221.65)	-21.55%
Breeding Development Fund							
Special Account	11,793.78	10,758.23	8,820.51	1,035.55	9.63%	1,937.72	21.97%
OTHERS:							
Breakage	7,675.78	10,478.35	10,712.21	(2,802.57)	-26.75%	(233.86)	-2.18%
Unclaimed Tickets	0.00	0.00	0.00	0.00	0.00%	0.00	0.00%
TOTAL COMMISSIONS AND							
OTHERS	\$963,873.34	\$908,807.59	\$814,411.63	\$55,065.75	6.06%	\$94,395.96	11.59%
TOTAL COMMISSIONS RECEIVED FROM GUEST							
FACILITIES	\$646,893.65	\$562,371.73	\$408,294.48	\$84,521.92	15.03%	\$154,077.25	37.74%
NET PAID TO PUBLIC	\$1,220,115.11	\$1,306,867.84	\$1,522,554.35	(\$86,752.73)	-6.64%	(\$215,686.51)	-14.17%



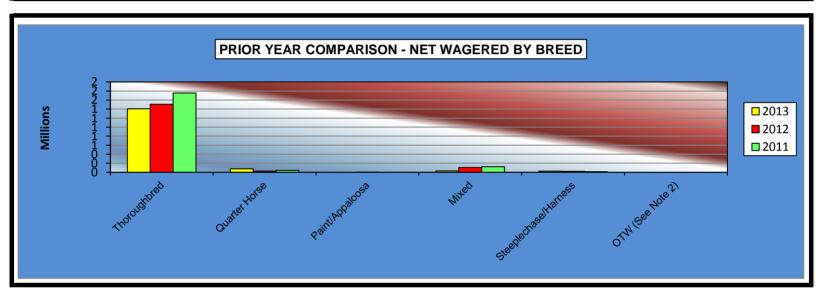
OKLAHOMA HORSE RACING COMMISSION AUDIT REPORT OF OPERATIONS WILL ROGERS DOWNS-THOROUGHBRED RACE MEETING PRIOR YEAR COMPARISON - NET WAGERED BY POOL MARCH 4, 2013 THROUGH MAY 18, 2013

	2013	2012	2011	2012 to 2013 Increase (Decrease)	% Increase	2011 to 2012 Increase (Decrease)	% Increase
Win,Place,Show	\$628,054.00	\$690,819.00	\$708,334.00	(\$62,765.00)	-9.09%	(\$17,515.00)	-2.47%
Daily Double	29,708.00	27,326.00	34,474.00	2,382.00	8.72%	(7,148.00)	-20.73%
Exacta	338,534.00	362,053.00	449,931.00	(23,519.00)	-6.50%	(87,878.00)	-19.53%
Quinella	27,838.00	40,257.00	50,642.00	(12,419.00)	-30.85%	(10,385.00)	-20.51%
Trifecta	291,565.70	315,584.00	377,788.00	(24,018.30)	-7.61%	(62,204.00)	-16.47%
Pick Three	43,847.80	27,034.50	42,393.00	16,813.30	62.19%	(15,358.50)	-36.23%
Pick Four	23,699.90	22,138.60	5,709.00	1,561.30	7.05%	16,429.60	287.78%
Pick Five	0.00	0.00	33,554.90	0.00	0.00%	(33,554.90)	-100.00%
Pick Six	6,438.00	1,966.70	11,733.20	4,471.30	227.35%	(9,766.50)	-83.24%
Other Multiple Pick	0.00	0.00	0.00	0.00	0.00%	0.00	0.00%
Twin Trifecta	168.90	0.00	24.00	168.90	100.00%	(24.00)	-100.00%
Superfecta	147,240.50	166,124.90	214,088.40	(18,884.40)	-11.37%	(47,963.50)	-22.40%
NET WAGERED	\$1,537,094.80	\$1,653,303.70	\$1,928,671.50	(\$116,208.90)	-7.03%	(\$275,367.80)	-14.28%



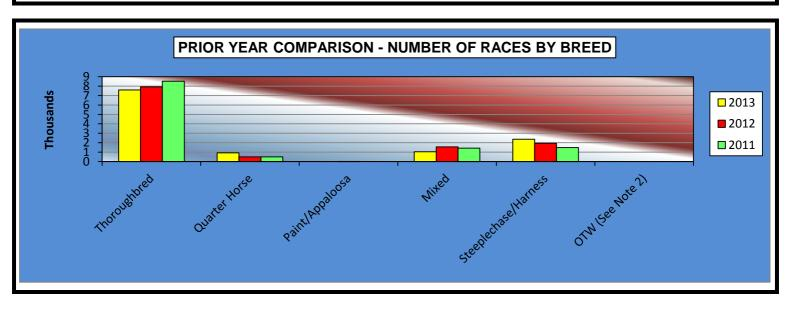
OKLAHOMA HORSE RACING COMMISSION AUDIT REPORT OF OPERATIONS WILL ROGERS DOWNS-THOROUGHBRED RACE MEETING PRIOR YEAR COMPARISON - NET WAGERED BY BREED MARCH 4, 2013 THROUGH MAY 18, 2013

	2013	2012	2011	2012 to 2013 Increase (Decrease)	% Increase	2011 to 2012 Increase (Decrease)	% Increase
	* 4 400 040 T 0	0.4 5.00 4.00 5.0	A 4 7 55 007 00	(000 044 00)	0.000/	(0.40.407.40)	4.4.0007
Thoroughbred	\$1,406,640.70	\$1,506,482.50	\$1,755,907.90	(\$99,841.80)	-6.63%	(\$249,425.40)	-14.20%
Quarter Horse	76,217.90	21,725.60	39,982.30	54,492.30	250.82%	(18,256.70)	-45.66%
Paint/Appaloosa	0.00	1,174.60	0.00	(1,174.60)	-100.00%	1,174.60	100.00%
Mixed	29,148.10	104,654.20	121,778.40	(75,506.10)	-72.15%	(17,124.20)	-14.06%
Steeplechase/Harness	25,088.10	19,266.80	11,002.90	5,821.30	30.21%	8,263.90	75.11%
OTW (See Note 2)	0.00	0.00	0.00	0.00	0.00%	0.00	0.00%
NET WAGERED	\$1,537,094.80	\$1,653,303.70	\$1,928,671.50	(\$116,208.90)	-7.03%	(\$275,367.80)	-14.28%



OKLAHOMA HORSE RACING COMMISSION AUDIT REPORT OF OPERATIONS WILL ROGERS DOWNS-THOROUGHBRED RACE MEETING PRIOR YEAR COMPARISON - NUMBER OF RACES BY BREED MARCH 4, 2013 THROUGH MAY 18, 2013

	2013	2012	2011	2012 to 2013 Increase (Decrease)	% Increase	2011 to 2012 Increase (Decrease)	% Increase
Thoroughbred	7,603	7,919	8,523	(316)	-3.99%	(604)	-7.09%
Quarter Horse	927	494	503	433	87.65%	(9)	-1.79%
Paint/Appaloosa	0	11	0	(11)	-100.00%	11	100.00%
Mixed	1,039	1,558	1,421	(519)	-33.31%	137	9.64%
Steeplechase/Harness	2,374	1,940	1,473	434	22.37%	467	31.70%
OTW (See Note 2)	0	0	0	0	0.00%	0	0.00%
TOTAL RACES	11,943	11,922	11,920	21	0.18%	2	0.02%



OKLAHOMA HORSE RACING COMMISSION AUDIT REPORT OF OPERATIONS WILL ROGERS DOWNS-THOROUGHBRED RACE MEETING PRIOR YEAR COMPARISON - OTHER INFORMATION MARCH 4, 2013 THROUGH MAY 18, 2013

	2013	2012	2011	2012 to 2013 Increase (Decrease)	% Increase	2011 to 2012 Increase (Decrease)	% Increase
Net Wagered	\$1,537,094.80	\$1,653,303.70	\$1,928,671.50	(\$116,208.90)	-7.03%	(\$275,367.80)	-14.28%
Number of Race Days	76	76	76	0	0.00%	0	0.00%
Number of Live Days	32	31	32	1	3.23%	(1)	-3.13%
Average Daily Handle	\$20,224.93	\$21,754.00	\$25,377.26	(\$1,529.06)	-7.03%	(\$3,623.26)	-14.28%
LIVE RACES Average Wagered Per Race:							
Thoroughbred	\$1,908.22	\$2,436.25	\$2,484.68	(\$528.03)	-21.67%	(\$48.43)	-1.95%
Quarter Horse	\$0.00	\$0.00	\$0.00	\$0.00	0.00%	\$0.00	0.00%
Paint/Appaloosa	\$0.00	\$0.00	\$0.00	\$0.00	0.00%	\$0.00	0.00%
Mixed	\$0.00	\$0.00	\$0.00	\$0.00	0.00%	\$0.00	0.00%
Steeplechase/Harness	\$0.00	\$0.00	\$0.00	\$0.00	0.00%	\$0.00	0.00%
OTW	\$0.00	\$0.00	\$0.00	\$0.00	0.00%	\$0.00	0.00%
Average Races Per Day							
Thoroughbred	9.56	10.19	10.06	(0.63)	-6.22%	0.13	1.33%
Quarter Horse	0.00	0.00	0.00	0.00	0.00%	0.00	0.00%
Paint/Appaloosa	0.00	0.00	0.00	0.00	0.00%	0.00	0.00%
Mixed	0.00	0.00	0.00	0.00	0.00%	0.00	0.00%
Steeplechase/Harness	0.00	0.00	0.00	0.00	0.00%	0.00	0.00%
OTW	0.00	0.00	0.00	0.00	0.00%	0.00	0.00%
SIMULCAST RACES							
Average Wagered Per Race:	¢440.75	ተሰር ሰር	0440 55	\$45.00	40.070/	(040,00)	40.070/
Thoroughbred	\$112.75	\$96.89	\$116.55	\$15.86	16.37%	(\$19.66)	-16.87%
Quarter Horse	\$82.22	\$43.98	\$79.49	\$38.24	86.95%	(\$35.51)	-44.67%
Paint/Appaloosa	\$0.00 \$28.05	\$106.78	\$0.00	(\$106.78)	-100.00%	\$106.78	100.00% -21.62%
Mixed	•	\$67.17	\$85.70		-58.24%	(\$18.53)	
Steeplechase/Harness OTW	\$10.57 \$0.00	\$9.93 \$0.00	\$7.47 \$0.00	\$0.64 \$0.00	6.43% 0.00%	\$2.46 \$0.00	32.95% 0.00%
Average Races Per Day							
Thoroughbred	96.01	100.04	107.91	(4.03)	-4.03%	(7.87)	-7.29%
Quarter Horse	12.20	6.50	6.62	5.70	87.69%	(0.12)	-1.81%
Paint/Appaloosa	0.00	0.14	0.00	(0.14)	-100.00%	0.14	0.00%
Mixed	13.67	20.50	18.70	(6.83)	-33.32%	1.80	9.63%
Steeplechase/Harness	31.24	25.53	19.38	5.71	22.38%	6.15	31.71%
OTW	0.00	0.00	0.00	0.00	0.00%	0.00	0.00%
Federal Income Tax Withheld	\$0.00	\$3,053.00	\$9,054.40	(\$3,053.00)	-100.00%	(\$6,001.40)	-66.28%
State Income Tax Withheld	\$0.00	\$684.00	\$2,028.10	(\$684.00)	-100.00%	(\$1,344.10)	-66.27%

ENDNOTES

NOTE 1

Handle for guest facilities are not considered a part of the total net wagered. Intrastate guest commissions are also reported as a Host payment from another in-state racing facility.

NOTE 2

Wagers and number of races placed at OTW sites are not available by breed at this time.

NOTE 3

2013 unclaimed tickets will be reported in the year-end report for all tracks.

NOTE 4

City and County tax amounts represent both live and simulcast races.

NOTE 5

Race day number, net wagered and attendance is totals of on-track and OTW amounts. Therefore, care must be taken when interpreting and analyzing averages.

(TERMS, HEADINGS, AND TITLES)

APPALOOSA HORSE RACING The form of horse racing in which each participating horse is an Appaloosa registered with the Appaloosa Horse Club or any successor organization and mounted by a Jockey.

ARABIAN HORSE RACING The form of horse racing in which each participating horse is an Arabian registered with the Arabian Horse Club Registry of America and approved by the Arabian Horse Racing Association of America or any successor organization, mounted by a Jockey, and engaged in races on the flat over a distance of not less than one-quarter (1/4) mile or more than four (4) miles.

ATTENDANCE Number of people at licensed Oklahoma wagering sites as reported by individual associations or fairs.

BREEDING DEVELOPMENT FUND SPECIAL ACCOUNT (B.D.F.S.A.) All monies received by the Commission for deposit in the fund as revenue received from commissions on exotic wagering as determined by Oklahoma Statutes.

BREAKAGE The odd cents by which the amount payable on each dollar wagered exceeds a multiple of ten cents.

COMMISSIONS Takeout or monies withheld from pari-mutuel wagering as prescribed by Oklahoma Statutes.

EXOTIC POOLS Means the total wagers under the pari-mutuel system on the finishing position of two or more horses on one race or on the finishing position on one or more horses for two or more races.

GUEST FACILITY An association authorized by the Commission to offer, sell, cash, redeem, or exchange pari-mutuel tickets on races being run at a host association.

HOST TRACK An association conducting a licensed pari-mutuel meeting from which authorized contests or entire performances are simulcast.

INTERSTATE Refers to between states, i.e. Wagering conducted by a betting system outside the State of Oklahoma on the results of one or more races running at an Oklahoma host association.

(TERMS, HEADINGS, AND TITLES)

INTRASTATE Refers to within the State, i.e. the exchange of live racing programs between any Oklahoma racing associations for the purpose of wagering.

LICENSEE A pari-mutuel organization granted a license by the Oklahoma Horse Racing Commission to conduct pari-mutuel racing.

LOCAL TAX (CITY/COUNTY) Additional takeout designated for distribution to local municipalities. Local municipalities receive a distribution of total monies wagered at an off-track wagering facility as designated by law.

NET PAID TO PUBLIC Winnings from pari-mutuel wagers returned to the public.

NET WAGERED The Net Wagered column includes all common pool wagering accepted by Oklahoma organizational licenses on live and simulcast races.

OFF-TRACK WAGERING (OTW) Any organization licensee shall file with the Oklahoma Horse Racing Commission its plan to conduct pari-mutuel wagering at a facility or facilities located outside the organization licensee's racing enclosure.

OKLAHOMA BRED PROGRAM An accredited Oklahoma-Bred horse shall mean an Arabian, Appaloosa, Quarter, Paint, Pinto, Thoroughbred, and any other breed not otherwise specified in the Act, and which meets certain requirements.

ON-TRACK Refers to activity at the host track facility.

PAINT HORSE RACING The form of horse racing in which each participating horse is a Paint horse registered with the American Paint Horse Association or any successor organization and mounted by a Jockey.

PARI-MUTUEL A form of wagering on the outcome of horse races whereby wagers are placed into wagering pools; win, place, show, or other pools designating the finishing position of two or more horses in a race or races. When the outcome of the race or races has been declared official, wagers comprising each pool are distributed as winnings less the amounts retained as takeout: licensee, purses, host, etc.

(TERMS, HEADINGS, AND TITLES)

PARI-MUTUEL SYSTEM OF WAGERING A system of wagering on the outcome of horse races in which those who wager purchase tickets of various denominations on a horse or horses.

PARI-MUTUEL TAX Portion of the monies wagered retained by the State of Oklahoma from pari-mutuel wagering.

PER CAPITA Total wagers divided by total attendance.

PINTO HORSE RACING The form of horse racing in which each participating horse is a Pinto horse registered with the Pinto Horse Association of American, Inc., or any successor organization and mounted by a Jockey.

PURSES A portion of the takeout retained by horsemen from pari-mutuel wagering as determined by Oklahoma Statutes.

QUARTER HORSE RACING The form of horse racing in which each participating horse is a Quarter Horse registered with the American Quarter Horse Association or any successor organization, mounted by a Jockey, and engaged in a race on the flat.

RACE DAY Days during which horse races are conducted.

RACE MEETING The entire period of time not to exceed twenty (20) calendar days separating any race days for which an organization license has been granted to a group or person by the Commission to hold horse racing where a pari-mutuel system of wagering is conducted.

(TERMS, HEADINGS, AND TITLES)

SIMULCAST Means audio-visual transmission of a race meeting to off-track betting systems for the purpose of accepting wagers on the results of horse racing events. It may include the transmission of pari-mutuel wagering odds, amounts wagered and the payoffs of such events and other horse racing programming relating to the racehorses or participants.

SIMULCAST DAYS Day when the organization licensee is not conducting live racing, the licensee may accept wagers on the results of not more than six out-of-state full racing programs.

STATE AUDITOR FEE The State Auditor and Inspector receives one-tenth of one percent (1/10th of 1%) of total monies wagered at the racing enclosure on out-of-state simulcast races as well as OTW facilities on all races.

THOROUGHBRED HORSE RACING The form of horse racing in which each participating horse is a Thoroughbred horse registered with The Jockey Club or any successor organization, mounted by a Jockey, and engaged in races on the flat.

UNCLAIMED TICKETS Ticket must be cashed within sixty (60) days after their purchase. Any unclaimed proceeds will be deposited into the Oklahoma Breeding Development Fund Special Account on a calendar quarterly basis.

WIN, PLACE, SHOW (WPS) The total wagers under the pari-mutuel system on any horse in a particular race to finish first, second, or third.



OFFICE OF THE STATE AUDITOR & INSPECTOR 2300 N. LINCOLN BOULEVARD, ROOM 100 OKLAHOMA CITY, OK 73105-4896

WWW.SAI.OK.GOV